ASIGNATURA: PRODUCTION 10B

SEMANA DE TRABAJO: JULIO 12-16

Guía elaborada por: LINA CLEMENCIA ROMERO RAMÍREZ.

METAS DE APRENDIZAJE / COMPETENCIAS A DESARROLLAR

- Reconoce la importancia del periodismo en la trasmisión de la información.
- Evidencia compromiso, y dedicación durante la preparación de las actividades programadas para el periodo.

Project: Journalism

ENGAGE - WARM UP

VOCABULARY IN CONTEXT

TELLING THE NEWS

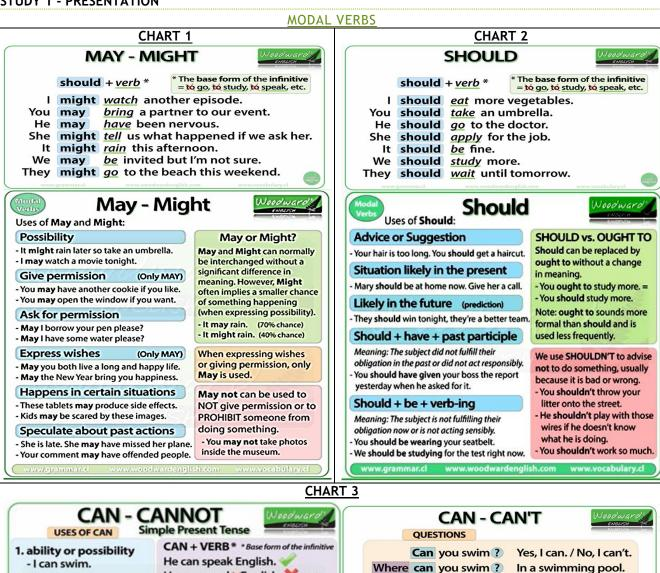
Click on PLAY () and watch the following video in which two people exchange information (link given in RESOURCE 1).

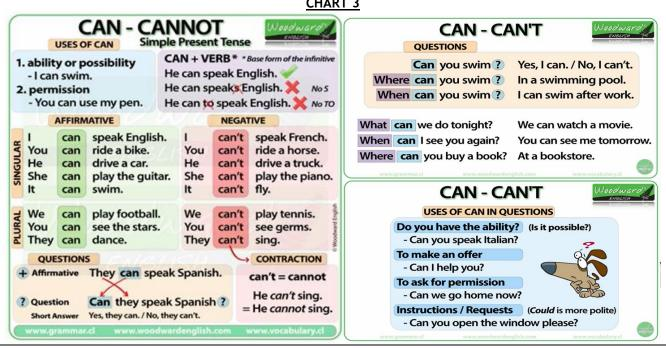


INSTITUTO UNIVERSITARIO DE CALDAS "Dignificando la escuela transformamos el mundo"

GUÍA DE TRABAJO VIRTUAL

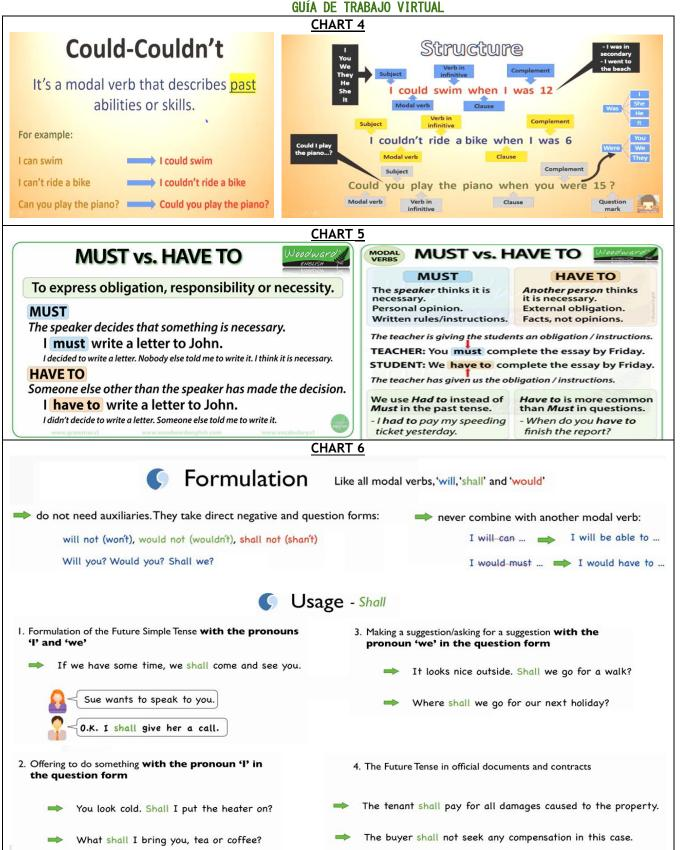
STUDY 1 - PRESENTATION





NETITUTO gnificando la escuela transformamos el mundo"

GUÍA DE TRABAJO VIRTUAL



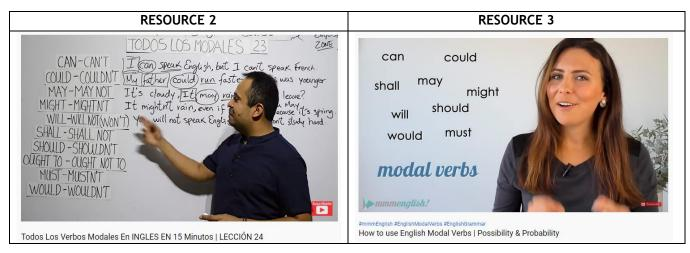
Instituto Universitario de Caldas





Adapted from: https://www.woodwardenglish.com/ and https://www.youtube.com

Click on PLAY (>) and watch the following videos in which you will find further explanation on how to use the modal verbs (links given in RESOURCE 2 and RESOURCE 3).



Instituto Universitario de Caldas

STUDY 2 - PRACTICE

a) Read the sentences and choose the modal verb that best completes each one of them. Take into account the information given in CHART 2, CHART 4, CHART 5 and CHART 6.

Example: 0. This be Jamie's coat. He's tall and this is tiny. a.) could b.) can't	3. We get to the meeting on time yesterday, because the train was delayed by one hour. a.) shouldn't b.) couldn't
1. The museum is free. You pay to get in.a.) can'tb.) don't have to	4. He's amazing, he speak five languages, including Chinese.a.) canb.) should
2 you swim when you were 10? a.) Could b.) Shall	5. This bill be right! £50 for two cups of coffee! That's too much! a.) will b.) can't

b) Read the following sentences and write the option (modal verb in the box) that best completes each one of them. Take into account the information given in CHART 2, CHART 3, CHART 4, CHART 5 and CHART 6.

can couldn't have to might must shouldn	can	couldn't	have to	might	must	shouldn't
---	-----	----------	---------	-------	------	-----------

Example: 0. You don't **have to** pick me up at the station. I can get a taxi.

1	It's vary	vehot blov	Do you think it	snow later?
١.	its verv	COLU LOUAV.	DO VOU LIIIIK IL	SHOW laters

2. Jim _____ have seen me because he walked past without saying 'Hello'.

3. You _____ leave your door unlocked when you go out.

4. This is impossible, it ______ be a mistake!

5. Mum says we _____ watch TV after we finish our homework.

RESOURCES

RESOURCE 1

"Modal Verbs Conversation" video: https://www.youtube.com/watch?v=2oumWdjA9hM

RESOURCE 2

"Todos Los Verbos Modales En INGLES EN 15 Minutos | LECCIÓN 24" video:

https://www.youtube.com/watch?v=IT_V4wPx5Wo

RESOURCE 3

"How to use English Modal Verbs | Possibility & Probability" video:

https://www.youtube.com/watch?v=skqj4jOSQU4

ACTIVATE - PRODUCTION

ACTIVITY 1

VIRTUAL SYNCHRONIC SESSION: In this session, the topic and the exercises will be explained.



- 1. Download and open the app in your computer or cellphone https://zoom.us/download
- 2. You MUST enter the session on time with your real name and camera on. Otherwise, you WILL NOT be allowed to enter

NOTE: This session is MANDATORY! Your attendance and participation in it will be taken into consideration for your final grade this term.

Wednesday, July 14th, 2021 at 1:00 PM

ACTIVITY 2

a) Read the following text about a deadline. Complete it using the following modal verbs (some options have to be used more than once, as indicated in parentheses):

<u>can</u> (x6) <u>have to</u> (x 2) <u>must</u> <u>should</u> <u>mustn't</u> <u>couldn't</u> <u>shall</u> <u>doesn't have to</u> <u>don't have to</u>

The deadline

Maggie: Hi Tom, have you finished your homework?	5 (1)			
Tom: Oh hi Maggie. No, I haven't.	DAN'T WWW			
Maggie: The deadline is tomorrow, you know, so you 0. have to submit it tomorrow.				
Tom: Oh dear! I haven't even started it yet. 1 we hand it in next week?	HNO.			
LACON I				
2finish it by tomorrow. She probably won't accept projects after tomorrow.	Deadline			
Tom: I've had so many other things to do. I 3 even start it. I don't know what to do.	0000			
Maggie: Don't worry. I'll help you. It's not very difficult. I finished it in one day.				
Tom: Really? Great!				
Maggie: First, you 4 read the article that Mrs. Robinson gave us. It's about the Mo	hican Civilization. Then, you 5			
design a poster for a play about them - the Mohicans - for the theatre.				
Tom: Yeah I know but it looks a bit difficult				
Maggie: Not at all. You 6 make the poster from scratch and it 7 b	e a work of art. There are lots of templates			
on the internet. You 8 just use one of those designs to make your own poster.				
Tom: Well, I think I 9 do it. What title 10 I use? 11 you help me?				
Maggie: Yeah, I 12 give you some suggestions but you 13 use the same	title as anyone else in our class.			
You 14 create your own title.				
Tom: Okay, I 15come up with something I guess.				
Maggie: Alright?				
Tom: Yeah, I've got to go now and make a start on it. I'll follow the project guidelines like you sai	d. Thanks, Maggie.			
Maggie: No problem. Good luck!				

Instituto Universitario de Caldas

b) Read the text again. Decide if the following statements are True or False according to what you read.

Example: 0. Maggie has completed her project.	True
1. Tom has submitted his project.	True False
2. Tom must ask Mrs. Robinson if he can hand in the project after the deadline.	True False
3. The poster must look great when it's finished.	True False
4. Tom must design the entire poster by himself	True False
5. Maggie can't help Tom with the poster in any way.	True False

ASSESSMENT

ASSESSMENT 1

Active participation in our virtual session (ACTIVITY 1).

ASSESSMENT 2

Solve this worksheet in https://www.liveworksheets.com

CRITERIOS DE EVALUACIÓN Y PLAZOS DE ENTREGA

- 1. Active participation in the synchronic sessions (ZOOM), following the instructions given in ACTIVITY 1
- 2. ACTIVITY 2 (workshop) fully and correctly done before Friday, July 16th at 6:00 pm.
- 3. Use of English to communicate with the teacher and classmates in chats and in class, while avoiding the use of translators as much as possible.

INFORMACIÓN DE CONTACTO

TEACHER 1

* Name: Lina Clemencia Romero Ramírez

* Groups: 10B - Production * WhatsApp:(+57) 312 229 18 51

* E-mail address: lina.c.romero.r@gmail.com

* Zoom meeting ID: 943 996 6261

* Passcode: BBp1u2